SUPER 300 TYPE PILLAR FITTING™ & Insertion Tools



Top market share of fluorocarbon polymer fittings for liquid chemical tubes in the semiconductor industry



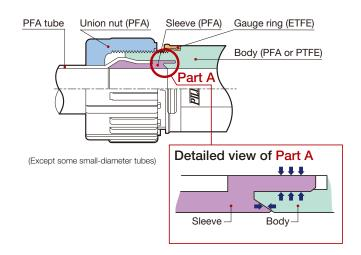






High sealing performance

This product applies sealing force not only in the axial direction but also in the radial direction and has a specific sealing structure independent of the driving force of the union nut. It provides stable sealing performance within a wide temperature range for a long period of time.



Specifications

▶ Maximum operating temperature: 200°C

▶ Maximum operating pressure: 0.7 MPaG

▶ Applicable fluid: Liquid

▶ Applicable tube sizes: ϕ 3 to ϕ 25, 1/8" to 1-1/2"

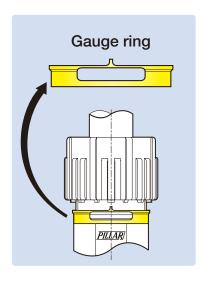
▶ Applicable tube materials: PFA and PTFE

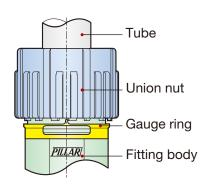
Operating range 0.6-0.5 -0.4-0.3 0.2 0.1 40 60 80 100 120 140 160 180 200 Fluid temperature (°C)

Simplified tightening control

The adoption of the gauge ring enables union nut tightening control to be implemented through auditory, tactile, and visual senses, which has significantly improved work efficiency.

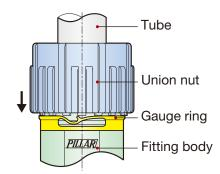
This eliminates variations in installation work such as insufficient tightening or excessive tightening, thereby providing safe and stable performance. (Except some small-diameter tubes)





Initial tightening

The union nut comes into contact with the protrusion on the gauge ring and installation completion is notified by sound and tactile response.




Tightening limit

The union nut comes into contact with the base of the gauge ring and the limit of tightening is notified.

Contributing to downsizing and cost reduction of equipment

Using the space-saving type enables compact equipment design, halving the number of connection positions, thereby reducing workload. In addition to this, we provide a rich array of product types as molded products at low cost and with a short turnaround time.



Clean and high quality

Integrated production covering materials, molding, processing, assembly, and cleaning is implemented in our own factory cleanrooms compliant with ISO 9001 and ISO 14001.







Sleeve insertion tool: Room temperature type, for large-diameter tubes

JT-A4



- ▶ Applicable tube sizes: ϕ 10 to ϕ 25, 3/8" to 1"
- ► Tool body size: 372 (L) × 62 (W) × 104 (H) mm (Maximum arm height: 371 mm)
- ▶ Tool body weight: 2.5 kg

Sleeve insertion tool: For 1-1/4" and 1-1/2" tubes



- ▶ Applicable tube sizes: 1-1/4" and 1-1/2"
- ► Tool body size: 460 (L) × 105 (W) × 160 (H) mm (Maximum arm height: 665 mm)
- ▶ Tool body weight: 8.3 kg

Sleeve insertion tool: For small-diameter tubes JT-C3



- ▶ Applicable tube sizes: ϕ 3 to ϕ 10, 1/8" to 3/8" ▶ Tool body size: 296 (L) × 27 (W) × 151 (H) mm
- ▶Tool body weight: 0.58 kg

Sleeve insertion tool: Hand held type (for portable use)

JT-SA-KA

*For short tubes, use another tool.



- ▶ Applicable tube sizes: ϕ 3 to ϕ 25, 1/8" to 1" ▶ Tool body size: 220 (L) × 53 (W) × 75 (H) mm
- ► Tool body weight: 0.7 kg

Sleeve insertion tools: For heating tubes *For short tubes, use another tool.

Tube flare tool

P-FH

Sleeve holder

P-SH-H



▶ Applicable tube sizes: ϕ 3 to ϕ 25, 1/8" to 1"

Grip SG-H

▶ Material: Resin

► Size: *ф*36 × 100 (H) mm

►Weight: 0.14 kg

Base plate SB-H

► Material: Metal

▶ Size: *ф*80 × 10 (H) mm

▶ Weight: 0.39 kg

* SG-H and SB-H can be secured with either the tube flare tool or sleeve holder.

Heat gun




► Size: 195 (L) × 87 (W) × 160 (H) mm

►Weight: 1.3 kg

▶ Power supply: 100-115 V

Spanner for tightening union nuts J-SN-SET



▶ Applicable tube sizes: ϕ 6 to ϕ 25, 1/4" to 1"

* A spanner for use in narrow places is also available as an option.

Tube cutter PTC-1





▶ Applicable tube sizes: ϕ 3 to ϕ 25, 1/8" to 1"

* An easy type with a wide tube fixing portion is also available. However, this is not suitable for cutting short tubes.

Gap gauge for partly small-diameter tubes (For ϕ 3, ϕ 4, and 1/8" outside diameter tubes)



 \blacktriangleright • SSG-3: For ϕ 3 and 1/8" dia. tubes • SSG-4: For ϕ 4 tubes

For union nut tightening control for ϕ 3, ϕ 4, and 1/8" outside diameter tubes, use this gap gauge to check the gap between the fitting body and the union nut.

Tube cutter PTC-2



▶ Applicable tube sizes: 1-1/4" and 1-1/2"

List of sleeve insertion tool models

For details on how to use dedicated tools, refer to the latest edition of the Instruction Manual (No. 203-1) for ϕ 3 to ϕ 25 or 1/8" to 1" diameter tubes or the Instruction Manual (No. 205-1) for 1-1/4" and 1-1/2" diameter tubes.

	Room temperature type						For heating tubes		Hand held type (for portable use)		
Insertion tool body		JT-A4 JT-C3		SB-H or SG-H		JT-SA-KA					
Set product name	JT-A4	-SET-P	P-SH-AS2-SET	JT-C3	-SET-P	P-SH-CS2-SET	P-FH-SET	P-SH-H-SET		JT-SA-KA-SET-	
Tube outside diameter	Tube holder	Sleeve holder	Sleeve holder for short tubes	Tube holder	Sleeve holder	Sleeve holder for short tubes	Tube flare tool	Sleeve holder	Tube holder	Sleeve holder	Attachment*2 (for sleeve holder)
3 mm	_	_	_	J-TH-C1	P-SH-CK3	_	P-FH-3	P-SH-H3	J-TH-SA3-KA	P-SH-SBK3	
4	_	_	_	J-TH-C1	P-SH-CK4	_	P-FH-4	P-SH-H4	J-TH-SA4-KA	P-SH-SBK4	
6	_	_	_	J-TH-C2	P-SHP-CK6 (W2)	P-SH-C6 (W2)S2	P-FH-6	P-SH-H6 (W2)	J-TH-SA6-KA	P-SHP-SBK6 (W2)	SA-SB-AT
8	_	_	_	J-TH-C2	P-SHP-CK8	P-SH-C8S2	P-FH-8	P-SH-H8	J-TH-SA8-KA	P-SHP-SBK8	SA-SD-AT
10	J-TH-A10	P-SHP-AK10	P-SH-A10S2	*1	*1	*1	P-FH-10	P-SH-H10	J-TH-A10	P-SHP-SBK10	
12	J-TH-A12	P-SHP-AK12	P-SH-A12S2	_	_	_	P-FH-12	P-SH-H12	J-TH-A12	P-SHP-SBK12	
19	J-TH-A19 (W6)	P-SHP-AK19 (W6)	P-SH-A19 (W6)S2	_	_	_	P-FH-19 (W6)	P-SH-H19 (W6)	J-TH-A19 (W6)	P-SHP-SAK19 (W6)	Not required
25	Not required	P-SHP-AK25 (W8)	P-SH-A25 (W8)S2	_	_	_	P-FH-25 (W8)	P-SH-H25 (W8)	Not required	P-SHP-SAK25 (W8)	Not required
1/8"	_	_	_	J-TH-C1	P-SH-CKW1		P-FH-W1	P-SH-HW1	J-TH-SAW1-KA	P-SH-SBKW1	
1/4"	_	_	_	J-TH-C2	P-SHP-CK6 (W2)	P-SH-C6 (W2)S2	P-FH-W2	P-SHH6 (W2)	J-TH-SAW2-KA	P-SHP-SBK6 (W2)	SA-SB-AT
3/8"	J-TH-AW3	P-SHP-AKW3	P-SH-AW3S2	*1	*1	*1	P-FH-W3	P-SH-HW3	J-TH-AW3	P-SHP-SBKW3	3A-3D-A1
1/2"	J-TH-AW4	P-SHP-AKW4	P-SH-AW4S2	_	_	_	P-FH-W4	P-SH-HW4	J-TH-AW4	P-SHP-SBKW4	
3/4"	J-TH-A19 (W6)	P-SHP-AK19 (W6)	P-SH-A19 (W6)S2	_	_	_	P-FH-19 (W6)	P-SH-H19 (W6)	J-TH-A19 (W6)	P-SHP-SAK19 (W6)	Not required
1"	Not required	P-SHP-AK25 (W8)	P-SH-A25 (W8)S2	-	_	_	P-FH-25 (W8)	P-SH-H25 (W8)	Not required	P-SHP-SAK25 (W8)	Not required

Note: JT-A4-SET-P, JT-C3-SET-P, and JT-SA-KA-SET-P contain the insertion tool body.

*1: JT-C3 also allows sleeve insertion for \$\phi\$10 or 3/8" diameter tubes. For details, please contact us separately. *2: The attachment is a part for connecting the tool body and sleeve holder.

Insertion tool body	PT-E1						
Tube outside diameter	Tube holder	Sleeve holder	Sleeve holder for short tubes				
1-1/4"	P-TH-EW10	P-SH-EKW10	P-SH-EW10S				
1-1/2"	D-TH-E\A/12	D-SH-EK\A/12	P_SH_E\A/1.2S				

PILLAR

NIPPON PILLAR PACKING CO., LTD.

Head office/Sales Headquarters

7-1, Shinmachi 1-chome, Nishi-ku, Osaka 550-0013, Japan Phone: +81-6-7166-8326 Fax: +81-6-7166-8514

Email: sales@pillar.co.jp

https://www3.pillar.co.jp/en/product/





Safety

 When using this product, please use correctly and pay sufficient attention to safety.

- * Please understand that this catalog may change without prior notice.
- *The values shown on this catalog are reference values, not guaranteed values.